





www.modow.com.tr





When we started this business in 2008, we were and are still looking forward to developing and providing the best we have to our valued customers, by finding all available solutions in the works of photocell doors, moving awnings, moving glass for restaurants, folding glass, hospital doors, operating room doors, aluminum and wood doors, and office partitions. Aluminum windows and all glass and aluminum works Where our work starts from raising the sizes and providing a suitable design for the work to the complete preparation and installation with the guarantee, follow-up and provision of post-installation services We have installed many similar works in Turkey and outside Turkey, and they won the admiration of customers, as they were among the international specifications and of high quality

2008 yılında bu işe başladığımızda, fotoselli kapılar, hareketli tenteler, restoranlar için hareketli camlar, katlanır cam işlerinde mevcut tüm çözümleri bularak, siz değerli müşterilerimize sahip olduğumuz en iyiyi geliştirmeyi ve sunmayı dört gözle bekliyorduk ve hala bekliyoruz., hastane kapıları, ameliyathane kapıları, alüminyum ve ahşap kapılar, ofis bölmeleri Alüminyum pencereler ve tüm cam ve alüminyum işleri İşimizin boyutları büyütmek ve işe uygun bir tasarımın sağlanmasından başlayarak komple hazırlık ve montaja kadar garanti, takip ve montaj sonrası hizmetlerin sağlanması. Türkiye'de ve Türkiye dışında birçok benzer iş kurduk ve uluslararası şartnameler arasında yer alması ve kaliteli olması ile müşterilerin beğenisini kazandı

عندما بدأنا هذا العمل في عام 2008 كنا ومازلنا نتطلع الى التطوير وتقديم افضل ما لدينا الى زبائننا الكرام, وذلك من خلال ايجاد جميع الحلول المتوفرة في اعمال ابواب الفوتوسيل والمظلات المتحركة والزجاج المتحرك الخاص بالمطاعم والزجاج القابل للطي وابواب المستشفيات وابواب غرف العمليات والابواب الالمنيوم والخشب والقواطع المكتبية والشبابيك الالمنيوم وكافة اعمال الزجاج والالمنيوم حيث يبدء عملنا من رفع المقاسات وتوفير تصميم مناسب للعمل الى التجهيز والتركيب كاملا مع ضمان ومتابعة وتقديم خدمات مابعد التركيب قمنا بتركيب اعمال مماثلة كثيرة في تركيا وخارج تركيا ونالت اعجاب الزبائن حيث كانت من ضمن المواصفات العالمية وذات جودة عالية































Modow

CONTENTS

» 01 SERVICES

Automatic door

Automatic glass

Folding glass

Automatic shelter

Automatic tent

Wood. Aluminum Doors

Windows.Doors

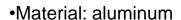
» 02 PROJECTS

» 03 SUSTAINBILITY

» 04 CONTACT US







•Finish: powder coated

•50~100mm system depth(frame)

Control by remote or switch panel

•Field glazed or shop aluminum

•Excellent wind load resistance performance/watertightness performance/air permeability performance

•Motor: Germany or Turkish

•Life Cycle(sash) :at least 1000000 Cycles

•An ideal way to have easy access to shop or main entrance for Belding

•Electric 220 v with high quality parts

•Work with radar from 360 degree inside and outside

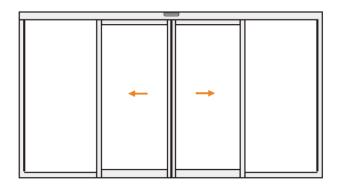




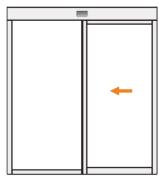


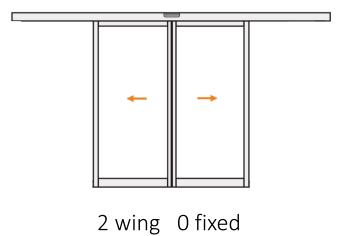






2 wing 2 fixed

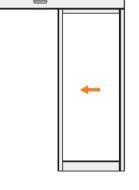




1 wing 0 fixed



1 wing 1 fixed



Machine cover





Control Device



Control panel



Radar



Motor



Access panel



Access code



90 Degree Door





Hermetic Door

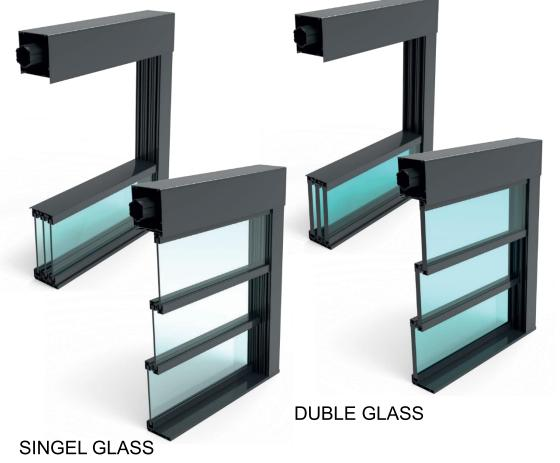




Revolving Door













Tüp Motor Kapağı Lazer Parçası Tube Engine Cover Laser Part

Proforma Nr : GYT-001

used: 2 pieces

Alt Baza Profili Parçası Sub - Base And Side Profile Connection Part

Proforma Nr : GYT-002

used: 2 pieces

Köşe Kapak Plastic Side Cover

Proforma Nr : GYT-003

used: 2 pieces















Boru Başı Takımı Engine Pipe Set

Küçük EPDM Thin Gasket

1 Top: 300 mt.

1 Roll: 300 mt.

Proforma Nr : GYT-012

Proforma Nr : GYT-008 used : 1 pieces

Triger Kayış Bağlantı Aparatları Timing Belt Connection Apparatus

Proforma Nr : GYT-009

used: 4 pieces

Triger Kayışı Belt For Guillotine

Proforma Nr : GYT-010

1 Top : 100 mt. 1 Roll : 100 mt.

Motor Aparatı Engine and Pipe Connection Parts

Proforma Nr : GYT-011

used: 1 pieces





Proforma Nr : GYT-013

1 Top : 75 mt. 1 Roll : 75 mt.



Kıl Fitil Strip Brush

Proforma Nr : GYT-014 1 Top : 250 mt. 1 Roll : 250 mt.

Proforma Nr : GYT-015

Vida Grubu

Screw Set



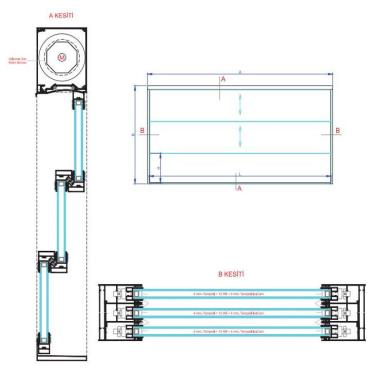




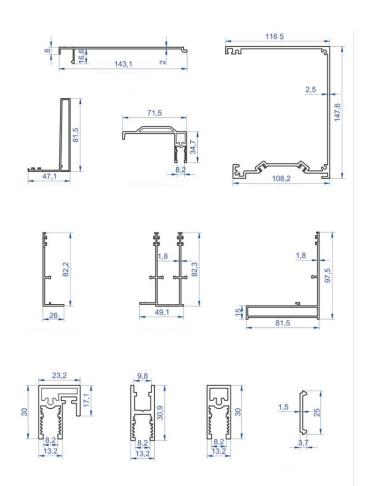
Giyotin Sistem

T1215

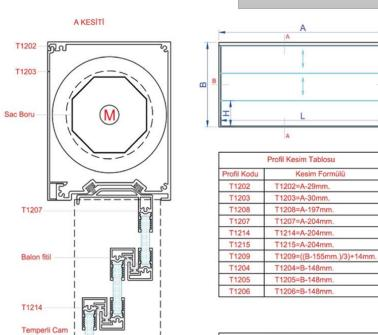
DUBLE GLASS



Giyotin Sistem



SINGEL GLASS



Cam Ölçü Tablosu	
Cam genişliği L= A-17	6 mm.
Cam yüksekliği H=((B-	-155mm.)/3)-13mm.

B KESİTİ





•Material: aluminum

•Finish: powder coated

•100mm system depth(frame)

•Control by remote

•Field glazed single 8mm double 22 mm

•Excellent wind load resistance performance/water-tightness performance/air permeability performance

•Motor : turk

•Life Cycle(sash) :at least 100000 Cycles

•An ideal way to have easy access to the garden, terrace, patio or covered relaxation area















•Material: aluminum

•Finish: powder coated or PVDF

•50mm system depths

•Infill: 8-24mm

•Field glazed or shop glazed

•Excellent wind load resistance performance/watertightness performance/air permeability performance

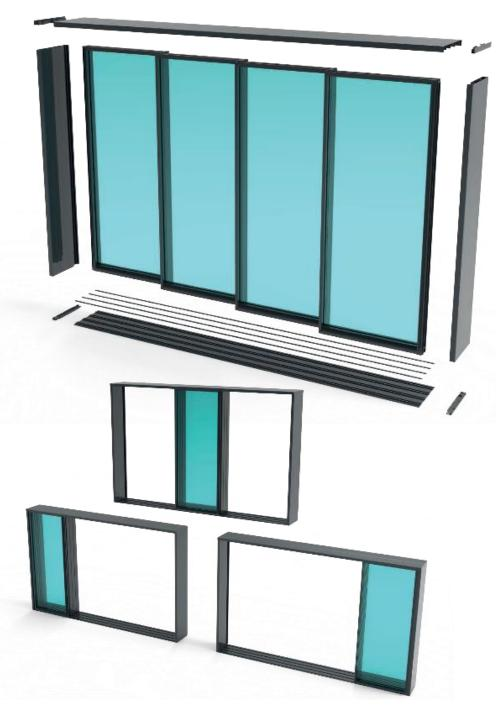
•U-Factor:2.1~4.0

•Life Cycle (sash):at least 100000 Cycles

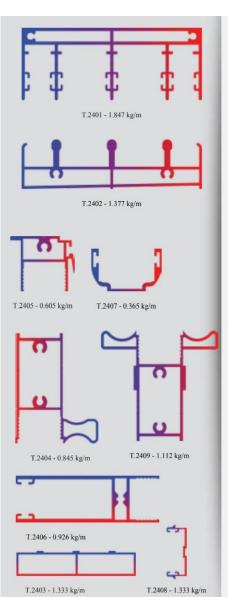
•Hardware: top hung system allows for easy operation

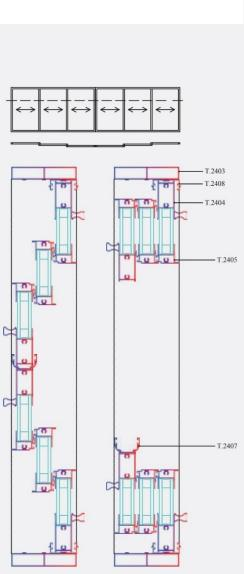
•Up to 3m tall and 15m wide

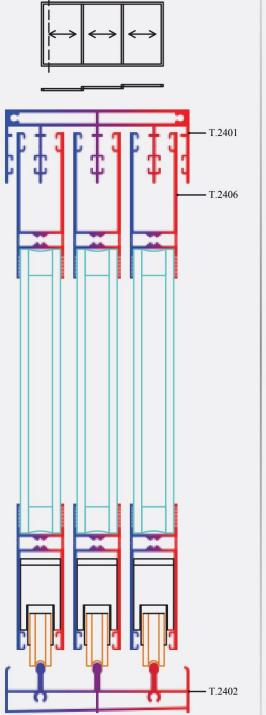


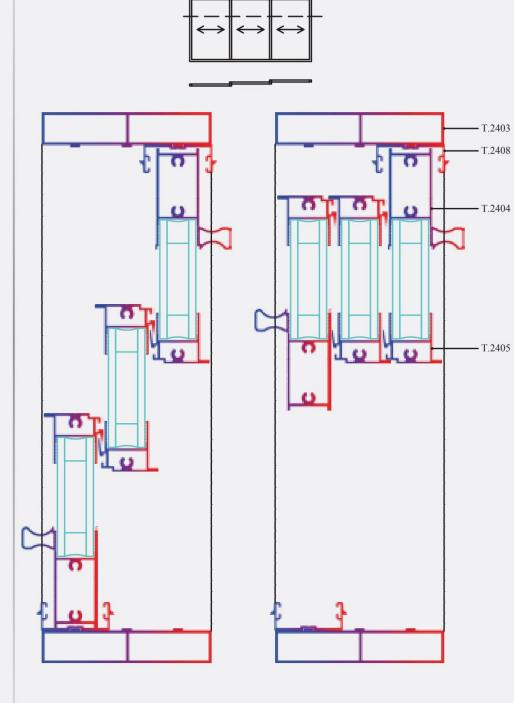


















AKSESUARLAR

7'li TA06.05.00.05 **5'li** TA06.05.00.04 **1'li** TA06.05.00.02 9'lu TA06.05.00.03 TA06.05.00.06











TA06.05.00.07



Üst Çıkış Yolu Kapağı TA06.05.00.11

TA06.05.00.01




TA09.95.02.02




Dikme Aparatı TA06.05.00.08

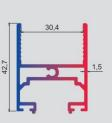
PROFILLER



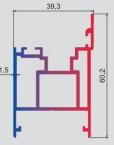
T.2154 0,463 kg/mt Yan Dikme Profili



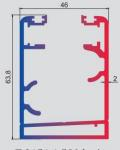
T.2155 0,374 kg/mt Ara Fitil Profili



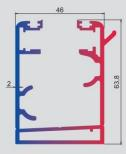
T.2153 0,800 kg/mt Kanat Profili




T.2157 1,002 kg/mt Kollu Profili



T.2151 1,580 kg/mt Kasa Profili



T.2152 1,629 kg/mt Damlalıklı Kasa Profili



Köse Dönüs Profili









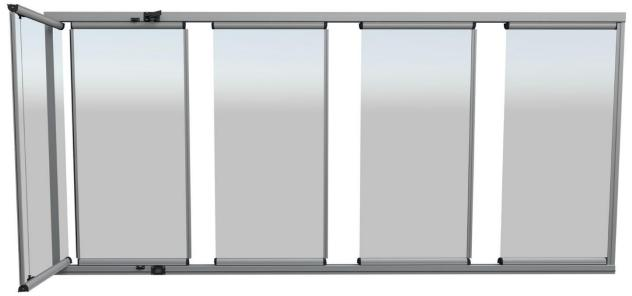


SINGEL GLASS






















•Material: aluminum

•Finish: powder coated or PVDF

•50~100mm system depth(frame)

Control by remote

•Field glazed or shop aluminum or fabric

•Excellent wind load resistance performance/watertightness performance/air permeability performance

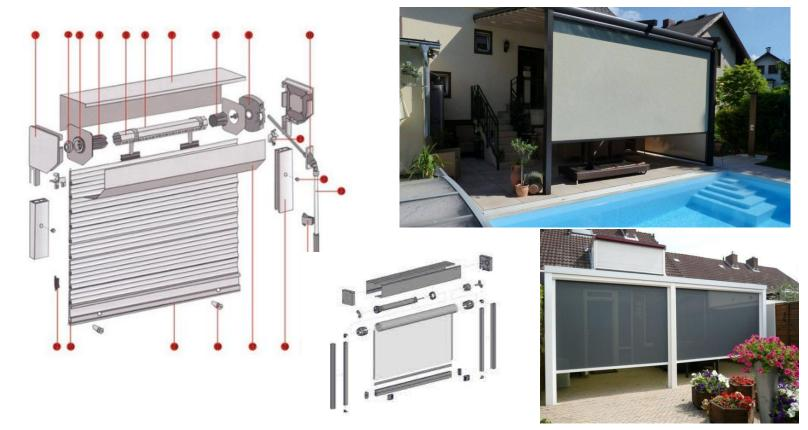
•Motor: Becker or somfy or panasung

•Life Cycle(sash) :at least 100000 Cycles

•An ideal way to have easy access to the garden, terrace, patio or covered relaxation area

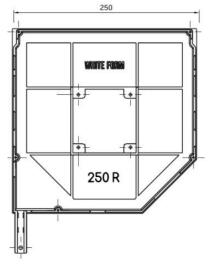


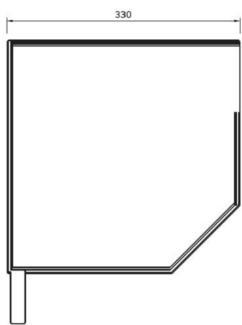





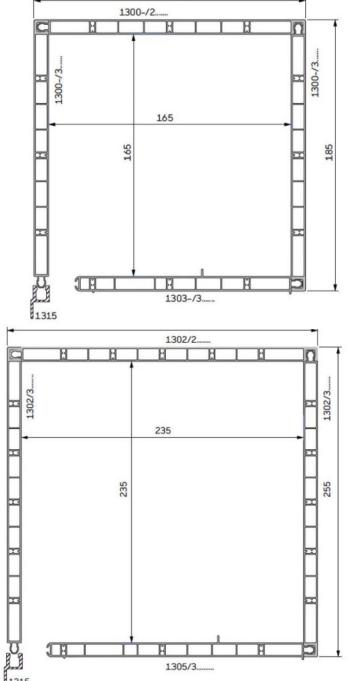














77 mm

POLİÜRETAN DOLGULU ALÜMİNYUM LAMELLER

Ürün Teknik Özellikleri;

Bir metrenin ağırlığı : 0.315 kg Bir m2 ağırlığı : 4,095 kg

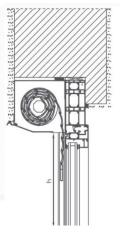
Bir metre yükseklikteki lamel sayısı: 13

Tavsiye edilen azami en : 4000 mm

Tavsiye edilen azami yükseklik : 3000 mm

Standart üretim boyu : 4/4,5/5/5,5/6/6,5/7/7,5 m.

Paket içeriği (adet) : 10



VIITII	77 E	
(box size)	70 mm boru (tube)	102 mm boru (tube)
137		
165		
180		
205		
250	1840 /h	-
300	3080 /h	2772 /h
330	3850 /h	3542 /h
350	4260 /h	3927 /h
400	5698 /h	5390 /h



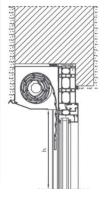
POLIÜRETAN DOLGULU ALÜMİNYUM LAMELLER

Ürün Teknik Özellikleri;

Bir metrenin ağırlığı : 0.85 kg
Bir m2 ağırlığı : 2,18 kg
Bir metre yükseklikteki lamel sayısı : 25,70
Tavsiye edilen azami en : 2100 mm

Tavsiye edilen azami yükseklik : 2000 mm Standart üretim boyu : 6500 mm

Paket içeriği (adet) : 60 (390 m)

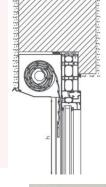


W11711	39	N
(box size)	40 mm boru (tube)	60 mm boru (tube)
137	1365/h	1404/h
165	1950/h	2184/h
180	2691/h	2535 / h
205	3900 / h	3705/h
250	-	-
300	-	-
330	-	-
350	-	
400	-	19
185	1833/h	1755/h
220	3159/h	3081/h
255	-	-

POLİÜRETAN DOLGULU ALÜMİNYUM LAMELLER

Ürün Teknik Özellikleri;

Bir metrenin ağırlığı : 0.140 kg
Bir m2 ağırlığı : 2,54 kg
Bir metre yükseklikteki lamel sayısı : 18,15
Tavsiye edilen azami en : 3000 mm
Tavsiye edilen azami yükseklik : 2400 mm
Standart üretim boyu : 6500 mm
Paket içeriği (adet) : 30 (195 m)



(box size)	40 mm boru (tube)	60 mm boru (tube)
137	770 / h	825 / h
165	1320 / h	1485/h
180	1815/h	1870 / h
205	2365 / h	2640 / h
250	-	4300 / h
300	-	7.00
330	-	-
350	-	-
400	-	9 -
185	1045/h	1155 / h
220	1870 / h	2035 / h
255	2970 / h	3190 / h



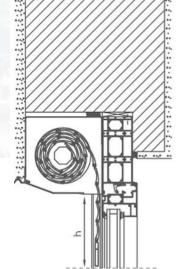
POLİÜRETAN DOLGULU ÇELİK LAMELLER

Ürün Teknik Özellikleri:

Bir metrenin ağırlığı : 1.173 kg
Bir m2 ağırlığı : 12,352 kg
Bir metre yükseklikteki lamel sayısı : 10,53
Tavsiye edilen azami en : 7500 mm
Tavsiye edilen azami yükseklik : 5500 mm


Standart üretim boyu : 4/4,5/5/5,5/6/6,5/7/7,5 m.

Maksimum üretim boyu : 12,5 m.
Paket içeriği (adet) : 8



VIII-II	95	N
(box size)	102 mm boru (tube)	139 mm boru (tube)
137		
165		
180		
205		
250	-	-
300	2565 /h	1995 /h
330	2850 /h	2280 /h
350	3230 /h	2660 /h
400	3990 /h	3420 /h















•Material: aluminum

•Finish: powder coated

•50~150mm system depth(frame)

•Control by remote

•Field glazed or shop aluminum or Canvas

•Excellent wind load resistance performance/water-tightness performance/air permeability performance

•Motor : Becker or somfy

•Life Cycle(sash) :at least 100000 Cycles

•An ideal way to have easy access to the garden, terrace, patio or covered relaxation area

•Warranty: 10 Year Limited Warranty



Automatic tent






























Material: aluminum

•Finish: powder coated

•50mm system depths/50mm sightline

•Infill: 80 -300 mm

Field glazed or Wood

•Excellent wind load resistance performance/watertightness performance/air permeability performance

•Life Cycle(sash):10000 Cycles

Screen available

•Hardware: Equipped with heavy duty aluminum frame four-bar hinge allowing a 75 degree opening of sash

•Warranty: 10 Year Limited Warranty

"EUROPEAN-STYLE"







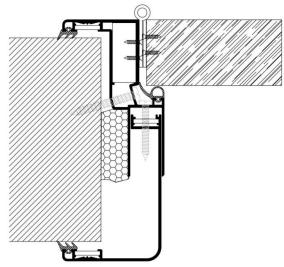


















"EUROPEAN-STYLE"









OFFICE PARTITION Product Features

Material: aluminum

Finish: powder coated

•50mm system depths/50mm sightline

•Infill: 5-24mm

Field glazed or Wood

•Excellent wind load resistance performance/watertightness performance/air permeability performance


•Life Cycle(sash):10000 Cycles


Screen available

•Hardware: Equipped with heavy duty stainless steel four-bar hinge allowing a 75 degree opening of sash




"EUROPEAN-STYLE"










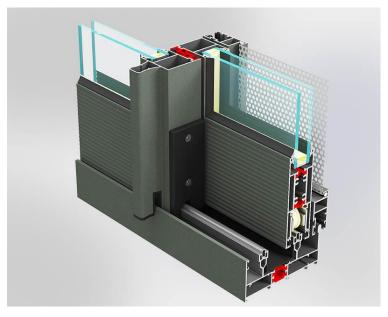








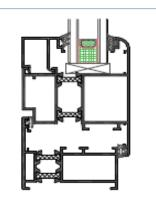






"EUROPEAN-STYLE"















THERMAL BREAK WINDOW Product Features

•Material: aluminum

Finish: powder coated or PVDF

•50mm system depths/50mm sightline

•Infill: 5-24mm

Field glazed or shop glazed

•Excellent wind load resistance performance/watertightness performance/air permeability performance

•U-Factor:2.1~4.0

•Life Cycle(sash):10000 Cycles

Screen available

•Hardware: Equipped with heavy duty stainless steel four-bar hinge allowing a 75 degree opening of sash



"BREATH EASY WITH ZERO SIGHTLINE VENT"
















THERMAL BREAK SERIES Product Features

- •Material: aluminum
- •Finish: powder coated or PVDF
- •70~95mm system depth
- •Infill: 5-24mm
- •Field glazed or shop glazed
- Double thermal barrier
- •Excellent wind load resistance performance/watertightness performance/air permeability performance
- •U-Factor:1.6~3.4
- Life Cycle(sash) :at least 10000 Cycles
- Screen available
- •Up to 3 track
- •allow for full top to bottom ventilation













HINGED DOOR

•Material: aluminum

•Finish: powder coated or PVDF

•50~100mm system depth(frame)

•Infill: 5-24mm

Double thermal barrier available

•Field glazed or shop glazed

•Excellent wind load resistance performance/watertightness performance/air permeability performance

•U-Factor:1.6~4.0

•Life Cycle(sash) :at least 100000 Cycles

•An ideal way to have easy access to the garden, terrace, patio or covered relaxation area


•Up to 2.7m tall and 0.9m wide(single door)
































































































































Modow PROJECTS















































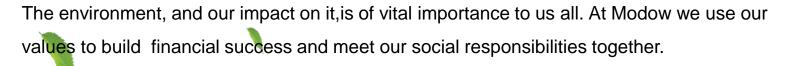








RAL 1000	RAL 1001	RAL 1002	RAL 1003	RAL 1004	RAL 1005	RAL 1006	RAL 1007	RAL 1011	RAL 1012	RAL 1013	RAL 1014	RAL 1015
RAL 1016	RAL 1017	RAL 1018	RAL 1019	RAL 1020	RAL 1021	RAL 1023	RAL 1024	RAL 1027	RAL 1028	RAL 1032	RAL 1033	RAL 1034
RAL 1037	RAL 2000	RAL 2001	RAL 2002	RAL 2003	RAL 2004	RAL 2008	RAL 2009	RAL 2010	RAL 2011	RAL 2012	RAL 3000	RAL 3001
(i		10										
RAL 3002	RAL 3003	RAL 3004	RAL 3005	RAL 3007	RAL 3009	RAL 3011	RAL 3012	RAL 3013	RAL 3014	RAL 3015	RAL 3016	RAL 3017
					12.4							
RAL 3018	RAL 3020	RAL 3022	RAL 3027	RAL 3031	RAL 4001	RAL 4002	RAL 4003	RAL 4004	RAL 4005	RAL 4006	RAL 4007	RAL 4008
RAL 4009	RAL 4010	RAL 5000	RAL 5001	RAL 5002	RAL 5003	RAL 5004	RAL 5005	RAL 5007	RAL 5008	RAL 5009	RAL 5010	RAL 5011
RAL 5012	RAL 5013	RAL 5014	RAL 5015	RAL 5017	RAL 5018	RAL 5019	RAL 5020	RAL 5021	RAL 5022	RAL 5023	RAL 5024	RAL 6000
RAL 6001	RAL 6002	RAL 6003	RAL 6004	RAL 6005	RAL 6006	RAL 6007	RAL 6008	RAL 6009	RAL 6010	RAL 6011	RAL 6012	RAL 6013
RAL 6014	RAL 6015	RAL 6016	RAL 6017	RAL 6018	RAL 6019	RAL 6020	RAL 6021	RAL 6022	RAL 6024	RAL 6025	RAL 6026	RAL 6027
RAL 6028	RAL 6029	RAL 6032	RAL 6033	RAL 6034	RAL 7000	RAL 7001	RAL 7002	RAL 7003	RAL 7004	RAL 7005	RAL 7006	RAL 7008
RAL 7009	RAL 7010	RAL 7011	RAL 7012	RAL 7013	RAL 7015	RAL 7016	RAL 7021	RAL 7022	RAL 7023	RAL 7024	RAL 7026	RAL 7030
						. 9						
RAL 7031	RAL 7032	RAL 7033	RAL 7034	RAL 7035	RAL 7036	RAL 7037	RAL 7038	RAL 7039	RAL 7040	RAL 7042	RAL 7043	RAL 7044
RAL 7045	RAL 7046	RAL 7047	RAL 8000	RAL 8001	RAL 8002	RAL 8003	RAL 8004	RAL 8007	RAL 8008	RAL 8011	RAL 8012	RAL 8014
201 Trans 1891		3 55 55 55 55 55 55 55 55 55 55 55 55 55						g the second Address	0.000	a representative of	- Share and annual	1
RAL 8015	RAL 8016	RAL 8017	RAL 8019	RAL 8022	RAL 8023	RAL 8024	RAL 8025	RAL 8028	RAL 9001	RAL 9002	RAL 9004	RAL 9005
	1,0000,0000,0000,000	(54945-F777)				4 4/2/5/5	# WEEKENED DISSESS	1000000000				UNIVERSITY OF
RAL 9006	RAL 9007	RAL 9010	RAL 9011	RAL 9016	RAL 9017	RAL 9018						



SUSTAINABLE BUILDING MATERIAL

Aluminium is one of the best materials available in terms of sustainability. Aside from its practical and energy-saving advantages in construction, it can be recycled repeatedly.

02 DESIGN

We are designing exteriors in line with the environment surrounding the project.

1 INSTALLATION

We do installation work as high as possible in order to get the highest level of safety as well as good work.



EXPERTISE TO HELP **FULFILL** YOUR VISION AS INTENDED







CONTACT


GLASS AND ALUMINUM SYSTEMS



www.modow.com.tr

info@modow.com.tr

+905526545420



TURKYA – ISTANBUL - BEYLIKDUZU - YAKUPLU MAHALLESI - BEYSAN SANAYI SITESI - GOCMEN SK : NO :1 - D: 18